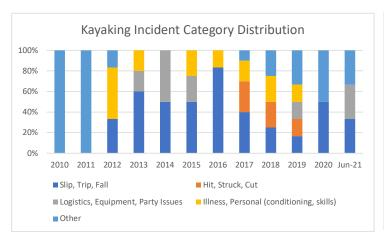
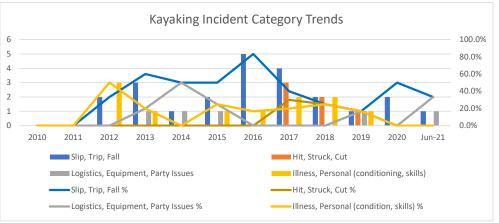
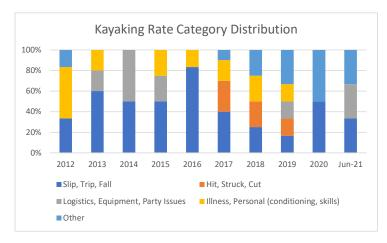
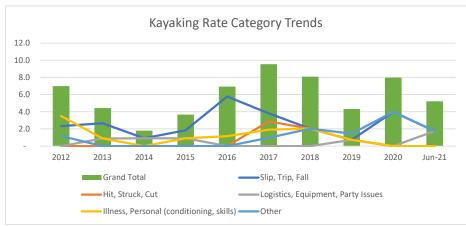
													Grand
Kayaking Incident Categories	2010	2011	2012	2013	2014	2015	2016	2017	2018	2019	2020	Jun-21	Total
Safety Concern	2	1							1				4
Informational								1		1			2
Other	1		1						1	1	2	1	7
Illness or Personal issues (conditioning, lack of skill)			3	1		1	1	2	2	1			11
Logistics, Equipment Issues, Party Issues				1	1	1				1		1	5
Hit, Struck, Cut								3	2	1			7
Slip, Fall, Capsize			2	3	1	2	5	4	2	1	2	1	22
Grand Total	3	1	6	5	2	4	6	10	8	6	4	3	55
Slip, Trip, Fall	0	0	2	3	1	2	5	4	2	1	2	1	22
Hit, Struck, Cut	0	0	0	0	0	0	0	3	2	1	0	0	7
Logistics, Equipment, Party Issues	0	0	0	1	1	1	0	0	0	1	0	1	5
Illness, Personal (conditioning, skills)	0	0	3	1	0	1	1	2	2	1	0	0	11
Other	3	1	1	0	0	0	0	1	2	2	2	1	13
Grand Total	3	1	6	5	2	4	6	10	8	6	4	3	58
Slip, Trip, Fall %	0.0%	0.0%	33.3%	60.0%	50.0%	50.0%	83.3%	40.0%	25.0%	16.7%	50.0%	33.3%	37.9%
Hit, Struck, Cut %	0.0%	0.0%	0.0%	0.0%	0.0%	0.0%	0.0%	30.0%	25.0%	16.7%	0.0%	0.0%	12.1%
Logistics, Equipment, Party Issues %	0.0%	0.0%	0.0%	20.0%	50.0%	25.0%	0.0%	0.0%	0.0%	16.7%	0.0%	33.3%	8.6%
Illness, Personal (condition, skills) %	0.0%	0.0%	50.0%	20.0%	0.0%	25.0%	16.7%	20.0%	25.0%	16.7%	0.0%	0.0%	19.0%



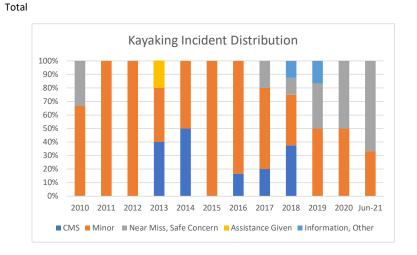


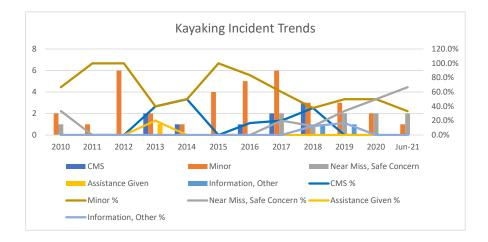
										Grand
2012	2013	2014	2015	2016	2017	2018	2019	2020	Jun-21	Total
2.3	2.7	0.9	1.8	5.8	3.8	2.0	0.7	4.0	1.7	2.4
-	-	-	-	-	2.9	2.0	0.7	-	-	0.8
-	0.9	0.9	0.9	-	-	-	0.7	-	1.7	0.5
3.5	0.9	-	0.9	1.2	1.9	2.0	0.7	-	-	1.2
1.2	-	-	-	-	1.0	2.0	1.4	4.0	1.7	1.4
7.0	4.4	1.8	3.7	6.9	9.5	8.1	4.3	8.0	5.2	6.3
	2.3 - - 3.5 1.2	2.3 2.7 0.9 3.5 0.9 1.2 -	2.3 2.7 0.9 0.9 0.9 3.5 0.9 - 1.2	2.3 2.7 0.9 1.8 	2.3     2.7     0.9     1.8     5.8       -     -     -     -       -     0.9     0.9     0.9     -       3.5     0.9     -     0.9     1.2       1.2     -     -     -     -	2.3     2.7     0.9     1.8     5.8     3.8       -     -     -     -     2.9       -     0.9     0.9     -     -       3.5     0.9     -     0.9     1.2     1.9       1.2     -     -     -     1.0	2.3     2.7     0.9     1.8     5.8     3.8     2.0       -     -     -     -     2.9     2.0       -     0.9     0.9     -     -     -       3.5     0.9     -     0.9     1.2     1.9     2.0       1.2     -     -     -     1.0     2.0	2.3     2.7     0.9     1.8     5.8     3.8     2.0     0.7       -     -     -     -     2.9     2.0     0.7       -     0.9     0.9     -     -     -     0.7       3.5     0.9     -     0.9     1.2     1.9     2.0     0.7       1.2     -     -     -     1.0     2.0     1.4	2.3     2.7     0.9     1.8     5.8     3.8     2.0     0.7     4.0       -     -     -     -     2.9     2.0     0.7     -       -     0.9     0.9     -     -     -     0.7     -       3.5     0.9     -     0.9     1.2     1.9     2.0     0.7     -       1.2     -     -     -     1.0     2.0     1.4     4.0	2.3     2.7     0.9     1.8     5.8     3.8     2.0     0.7     4.0     1.7       -     -     -     -     -     2.9     2.0     0.7     -     -       -     0.9     0.9     -     -     -     0.7     -     1.7       3.5     0.9     -     0.9     1.2     1.9     2.0     0.7     -     -       1.2     -     -     -     1.0     2.0     1.4     4.0     1.7





Kayaking Incident Type	2010	2011	2012	2013	2014	2015	2016	2017	2018	2019	2020	Jun-21	Grand Total
CMS	0	0	0	2	1	0	1	2	3	0	0	0	9
Minor	2	1	6	2	1	4	5	6	3	3	2	1	36
Near Miss, Safe Concern	1	0	0	0	0	0	0	2	1	2	2	2	8
Assistance Given	0	0	0	1	0	0	0	0	0	0	0	0	1
Information, Other	0	0	0	0	0	0	0	0	1	1	0	0	4
Total	3	1	6	5	2	4	6	10	8	6	4	3	58
CMS %	0.0%	0.0%	0.0%	40.0%	50.0%	0.0%	16.7%	20.0%	37.5%	0.0%	0.0%	0.0%	15.5%
Minor %	66.7%	100.0%	100.0%	40.0%	50.0%	100.0%	83.3%	60.0%	37.5%	50.0%	50.0%	33.3%	62.1%
Near Miss, Safe Concern %	33.3%	0.0%	0.0%	0.0%	0.0%	0.0%	0.0%	20.0%	12.5%	33.3%	50.0%	66.7%	13.8%
Assistance Given %	0.0%	0.0%	0.0%	20.0%	0.0%	0.0%	0.0%	0.0%	0.0%	0.0%	0.0%	0.0%	1.7%
Information, Other %	0.0%	0.0%	0.0%	0.0%	0.0%	0.0%	0.0%	0.0%	12.5%	16.7%	0.0%	0.0%	6.9%





											Grand
Kayaking Incident Rates	2012	2013	2014	2015	2016	2017	2018	2019	2020	2021	Total
CMS	-	1.8	0.9	-	1.2	1.9	3.0	-	-	-	1.0
Minor	7.0	1.8	0.9	3.7	5.8	5.7	3.0	2.2	4.0	1.7	3.9
Near Miss, Safe Concern	-	-	-	-	-	1.9	1.0	1.4	4.0	3.5	0.9
Assistance Given	-	0.9	-	-	-	-	-	-	-	-	0.1
Information, Other	-	-	-	-	-	-	1.0	0.7	-	-	0.4
Total	7.0	4.4	1.8	3.7	6.9	9.5	8.1	4.3	8.0	5.2	6.3

